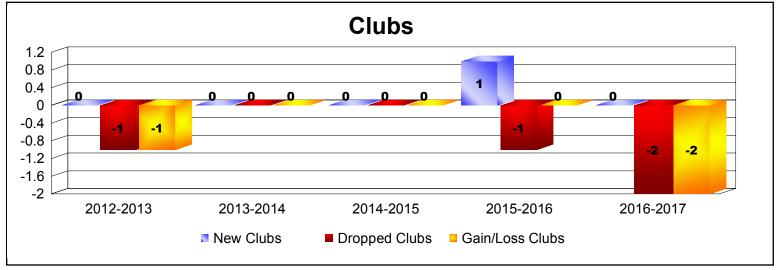
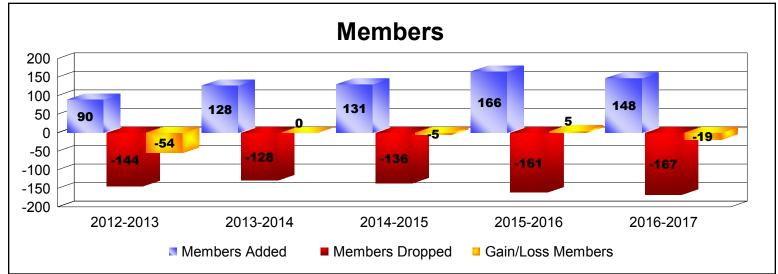
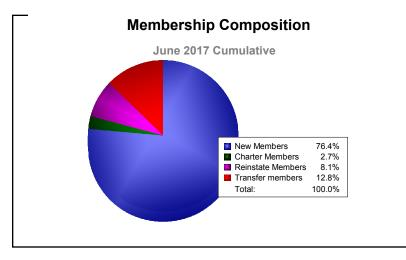
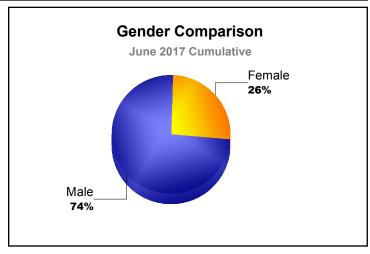
District 202 E As of June 2017 Cumulative

Year	New Clubs	Dropped Clubs	Gain/ Loss Clubs	New Members	Charter Members	Reinstate Members	Transfer Members	Total Member Added	Total Members Dropped	Gain/ Loss Members
2012-2013	0	-1	-1	77	0	1	12	90	-144	-54
2013-2014	0	0	0	108	1	4	15	128	-128	0
2014-2015	0	0	0	108	1	1	21	131	-136	-5
2015-2016	1	-1	0	118	22	4	22	166	-161	5
2016-2017	0	-2	-2	113	4	12	19	148	-167	-19
Average	0	-1	-1	105	6	4	18	133	-147	-15









MBR0065 Page 1 of 1 7/21/2017 12:50:00PM